1			
2	7 CC	NNECTIVITY CONFIGURATIONS	2
3	7.1	INTRODUCTION	2
4	7.2	VLAN CONFIGURATIONS	2
5	7.3	TUNNELING CONFIGURATIONS	2
6	7.4	Multicast configurations	
7	7.4		
8	7.	1.2 Multicast transport mechanisms	
9		7.4.2.1 Multicast LLID	
10		7.4.2.1.1 Multicast PLID	
11		7.4.2.1.2 Multicast MLID	
12		7.4.2.1.3 Multicast ULID	4
13		7.4.2.1.4 Broadcast LLID	<u>5</u> 4
14		7.4.2.2 Multicast ESP	
15		7.4.2.3 25G-EPON and 50G-EPON coexistence	
16		7.4.2.4 ONU-sourced multicast transport	_
17	7.4	1.3 Multicast group control	
18		7.4.3.1 Client-controlled and server-controlled multicast group membership	
19		7.4.3.2 IGMP-based and MLD-based multicast control	
20		7.4.3.2.1 ONU requirements	
21	_	7.4.3.2.2 OLT requirements	_
22		1.4 Provisioning of multicast transport	
23		7.4.4.1 Provisioning of inter-ONU multicast based on mLLID	
24		7.4.4.2 Provisioning of intra-ONU multicast using port-based multicast group control	
25		7.4.4.3 Provisioning of intra-ONU multicast using MAC-based multicast group control	
26 27		7.4.4.4 Provisioning examples of multicast forwarding based on mULID and IP group address	
28		7.4.4.4.1 OLT forwarding behavior	
20		7.4.4.4.2 ONU forwarding behavior	<u>14</u> 12
29			

7 Connectivity configurations

2 7.1 Introduction

1

16

17

- 3 7.2 VLAN configurations
- 4 7.3 Tunneling configurations

5 7.4 Multicast configurations

6 7.4.1 Introduction

- 7 This subclause describes EPON multicast connectivity, which refers to EPON's ability to deliver identical
- 8 copies of a frame from the OLT's input port located at the OLT CI to a group of ONU's output ports
- 9 located at ONU CI.
- 10 In general, establishing multicast operation in EPON involves three steps, as shown in Figure 7-20. In the
- 11 first step, a multicast client issues a request to join a multicast group. In the second step, the EPON
- multicast transport channel is provisioned by configuring Classifier and Modifier at the OLT and the ONU.
- 13 The provisioning may involve establishing a new multicast-bearing ESP at the OLT or the ONU, or just
- adding an additional destination output port to already existing ESP. Finally, in the third step, the multicast
- data is transported over EPON to the multicast clients.

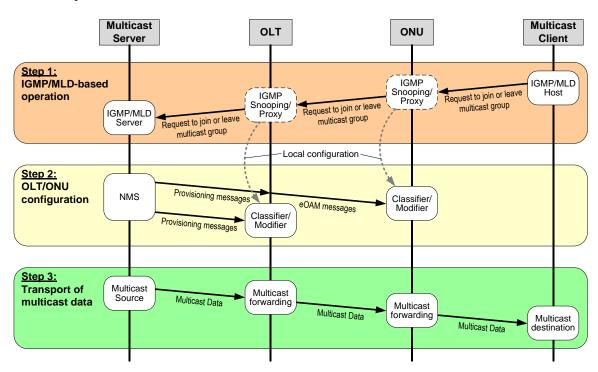


Figure 7-20—Steps establishing multicast operation in EPON

- 18 Several methods to establish multicast connectivity are defined:
- 19 Multicast based on combined LLID and IP group address (see)
- 20 All these methods specify multicast control and multicast transport requirements.

- 1 Multicast group control requirements cover methods and protocols used to create and delete multicast
- 2 groups and to add or remove destination output ports to and from the existing multicast groups (see step 1
- 3 in Figure 7-20). The methods to control multicast groups employ IGMP and/or MLD protocols and expect
- 4 the multicast clients to initiate the process of joining or leaving the multicast groups. The multicast group
- 5 control requirements are specified in 7.4.3.
- 6 Multicast transport requirements specify various methods to establish the multicast transport channels and
- 7 the associated configurations of the ONU and the OLT (step 2 in Figure 7-20).
- 8 It is possible to establish multicast operation solely by the decision of the operator, without involving step 1.
- 9 In such provisioned multicast configuration, group membership is established by the NMS without any
- 10 requests from the multicast clients and without employing IGMP/MLD. Any multicast transport method
- 11 ean be established by a direct provisioning by the NMS. Once the new or changed multicast group
- 12 membership is determined in step 1, the multicast transport mechanisms need to be configured to support
- 13 <u>this multicast group. Subclause 7.4.4 Multicast transport requirements specify</u>describes various methods to
- 14 <u>establish the multicast transport channels and the associated configurations of the ONU and the OLT (see</u>
- 15 <u>step 2 in Figure 7-20).</u>
- 16 It is possible to establish multicast operation solely by the decision of the operator, without involving step 1.
- 17 In such directly-provisioned provisioned multicast configuration, group membership is established by the
- 18 NMS without any requests from the multicast clients and without employing IGMP/MLD (see 7.4.3.1).
- 19 Any multicast transport method can be established by a direct provisioning by the NMS.
- 20 The multicast transport mechanisms that allow frames to be delivered to all ONUs belonging to a given
- 21 <u>multicast group (see step 3 in Figure 7-20)</u> are explained in 7.4.2.
- 22 In this subclause, the term multicast server is used to denote collectively a multicast server (source of
- 23 multicast data frames) and a multicast router (source and destination of multicast control frames), the
- 24 functionality of which may be geographically or logically distinct. The term *multicast client* is used to
- 25 denote a recipient of multicast data whose membership in a multicast group can be controlled
- 26 independently.
- 27 The term group address represents either the MAC multicast group address or the IPv4/IPv6 multicast
- 28 group address.

7.4.2 Multicast transport mechanisms

- 30 The EPON multicast connectivity transport includes inter-ONU multicast (i.e., data frame being sent to a
- 31 subset of ONUs connected to a given OLT) and intra-ONU multicast (i.e., data frame being duplicated
- 32 <u>replicated</u> to a subset of <u>output service</u> ports within a given ONU).
- Intrinsically, in the downstream direction, the P2MP architecture of EPON is a broadcasting medium. As a
- 34 result, without any additional filtering, a single data frame transmitted by the OLT is received by every
- ONU. EPON, in most cases, uses the broadcasting properties of its medium to achieve efficient single-copy
- 36 inter-ONU multicast. Inter-ONU multicast transport typically employs P2MP logical links (i.e., multicast
- 37 LLIDs) to ensure that a multicast frame is accepted by multiple ONUs (see 7.4.2.1). In addition to the
- 38 <u>LLID field, Tthe multicast filtering may be based on LLID, MAC address, VLAN tags, IP address, or a</u>
- 39 combination of these fields.
- 40 Intra-ONU multicast is achieved by configuring a multicast ESP that duplicates replicates a received frame
- 41 into the multiple downstream Queuesqueues, thus delivering them a copy of each multicast frame to
- 42 multiple output ports (see 7.4.2.2).

7.4.2.1 Multicast LLID

- 2 A P2MP logical link binds a single MAC instance at the OLT to multiple MAC instances in different
- 3 ONUs. A dowstream frame transmited by the OLT into a P2MP logical link is delivered to a set of ONUs
- 4 (see 4.5).

1

- 5 To establish a P2MP logical link, the NMS provisions multiple ONUs to accept the same LLID value,
- 6 which is referred to as multicast LLID (mLLID). A downstream frame sent to such P2MP logical link (i.e.,
- 7 forwarded to the MAC associated with the mLLID) gets delivered to all the ONUs in the given multicast
- 8 group (i.e., all ONUs that were provisioned to accept this mLLID value).
- 9 From the OLT perspective, an mLLID represents a logical channel that delivers frames to a set of ONUs.
- 10 To serve multicast traffic to a multicast group, the OLT forwards a single copy of each multicast frame to a
- 11 PON-facing MAC instance associated with the mLLID provisioned for this multicast group.
- 12 ONUs are generally unaware if an LLID is unicast or multicast (i.e., ONUs are unaware whether the same
- 13 LLID value has been provisioned in other ONUs). At the ONU, there is no distiction in handling the
- 14 <u>multicast LLID vesus handling the unicast unidirectional LLID.</u>
- 15 In some configurations, the logical channel formed by the mLLID is dedicated to a single multicast session.
- 16 <u>In such configurations, the mLLID value uniquely identifies an individual multicast session and the ONU</u>
- 17 classification rules may classify multicast frames solely by the mLLID value.
- 18 In other configurations, an mLLID logical channel is allocated for a set of multicast sessions. In such
- 19 configurations, an individual multicast session is identified by a combination of mLLID value and values of
- some other fields, typically IP Group DA and/or IP SA. Correspondingly, the ONU classification rules may
- 21 require multiple fields to classify frames as belonging to individual multicast sessions.
- 22 <u>Different types of LLIDs (PLID, MLID, and ULID) may be provisioned as multicast LLIDs (see 4.5).</u>

23 **7.4.2.1.1 Multicast PLID**

- 24 A multicast PLID (mPLID) is used to deliver MPCPDUs to a set of ONUs. Only unidirectional
- 25 (downstream-only) PLID may be provisioned as mPLID (see 7.4.4.1). At the ONU, the MPCPDUs
- 26 received in envelopes with mPLID are passed the the same receive queue as MPCPDUs received in
- 27 <u>envelopes with the primary PLID.</u>
- 28 Note that the downstream MPCPDUs sent in envelopes with mPLIDs are typically delivered to multiple
- 29 ONUs, and therefore the Timesamp values in these MPCPDUs are not pre-compensated for the individual
- 30 ONU's RTTs. Consequently, an ONU shall not attempt to synchronize its local MPCP clock using the
- 31 Timestamp values from the MPCPDUs received over the unidirectional PLIDs.

32 **7.4.2.1.2 Multicast MLID**

- 33 A multicast MLID (mMLID) is used to deliver OAMPDUs, CCPDUs, or VLCPDUs (if supported) to a set
- of ONUs. Only unidirectional (downstream-only) MLID may be provisioned as mMLID (see 7.4.4.1). At
- 35 the ONU, the management PDUs received in envelopes with mMLID are passed the the same receive
- 36 queue as the PDUs received in envelopes with the primary MLID. If a management PDU requires a
- 37 response from an ONU, such response is always transmitted in an envelope with the primary MLID.

38 **7.4.2.1.3 Multicast ULID**

- 39 A multicast ULID (mPLID) is used to deliver user (data) frames to a set of ONUs. Both bidirectional and
- 40 unidirectional (downstream-only) ULID may be provisioned as mULID (see 7.4.4.1). At the ONU, the
- 41 downstream user frames received in envelopes with mPLID are passed the the Classifier, just like the data

- 1 <u>frames received in envelopes with unicast ULIDs. ONUs may transmit upstream data frames in envelopes</u>
- 2 with mULID, if they were granted to do so, and if the mILID value was provisioned as the bidirectional
- 3 ULID.

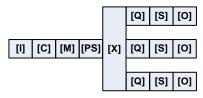
7.4.2.1.4 Broadcast LLID

- 5 An LLID that delivers downstream frames to all ONUs connected to a given OLT PON port is called a
- 6 <u>broadcast LLID</u> (bLLID). bLLID is a special case of multicast LLID and it follows the same provisioning
- 7 principles as described in 7.4.2.1.1–7.4.2.1.3. Additionally, the IEEE Std 802.3 specification defines two
- 8 bLLID values that are enabled at the ONUs and the OLT without explicit provisioning (see IEEE 802.3,
- 9 <u>144.3.5):</u>
- 10 BCAST PLID (0x00-02): PLID value reserved for MPCPDU broadcast
- 11 BCAST_MLID (0x00-03): MLID value reserved for broadcast of management frames (OAMPDUs, CCPDUs, and optionally, VLCPDUs).

13 **7.4.2.17.4.2.2** Multicast ESP

- A multicast EPON Srevice Path (ESP) is a data path n ESP that directs each received matching frame to a
- 15 CrossConnect entry for which multiple elements (multiple queues) are provisioned, as illustrated in Figure
- 16 7-21.

17



18 Figure 7-21—Multicast ESP

Generally, to achieve multicast connectivity in EPON, a unicast ESP is provisioned at the OLT, and multicast ESPs are provisioned in target ONUs. The Modifier entry in the unicast ESP at the OLT may be

provisioned to insert into each frame traversing that ESP a field (typically a VLAN tag or an IP multicast

22 address) with a specific value, identifying the given multicast group. The Classifiers in the ONUs that

belong to this multicast group are provisioned to direct each received frame with the same specific value of

24 the multicast tag to the multicast ESP. The multicast ESP in the ONU forwards the received multicast

25 frame to multiple downstream output ports (i.e., service ports). This is illustrated in Figure 7-22.

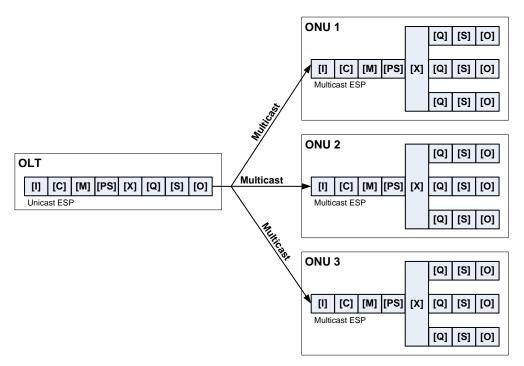


Figure 7-22—Multicast configuration using unicast ESP in the OLT and multicast ESPs in the ONUs

It is also possible to provision multicast ESP at the OLT. This It may be necessary to provision a multicast ESP at the OLT in several situations, e.g., in a situation when a multicast group combines an OLT operates at both 10 Gb/s ONUs and with 10-25 Gb/s and/or 50 Gb/s ONUsdownstream line rates as when 25G-EPON and 50G EPON coexist on the same outside plant (see). In this case, the CrossConnect at the OLT may be provisioned to duplicate each multicast frame to 10G-EPON and 25G-EPON and 50G EPON SCB P2MP logical linkschannels (see Figure 7-23). The 50 Gb/s ONUs may receive multicast traffic on a 25 Gb/s P2MP logical link together with 25 Gb/s ONUs, or on a separate 50 Gb/s P2MP logical link (see 7.4.2.3).

It is also possible to use multicast ESP at the OLT in order to eliminate inter-ONU multicast. In this case, EPON multicast connectivity is achieved by duplicating each multicast frame at the OLT into multiple queues and delivering a separate copy of the frame to each ONU using previously established P2P logical links, as shown in Figure 7-24. This method allows independent encyption of each ONU's traffic (including the multicast traffic), however it consumes more downstream bandwidth than the single-copy multicast method utilizing the mLLD.

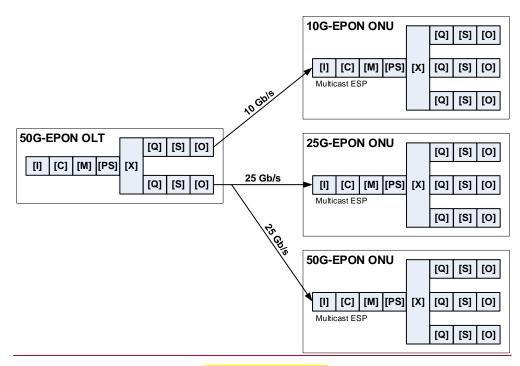


Figure 7-23—Multicast ESP in 1/10G-EPON OLT at the OLT to support 10G-EPON and 25/50G-EPON ONUs

 It is also possible to use multicast ESP at the OLT in order to eliminate inter ONU multicast. In this case, EPON multicast connectivity is achieved by duplicating each multicast frame at the OLT into multiple queues and delivering a separate copy of the frame to each ONU using previously established unicast channels, as shown in Figure 7–24.

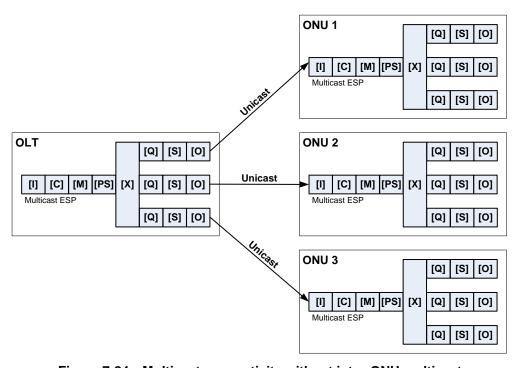


Figure 7-24—Multicast connectivity without inter-ONU multicast

1 7.4.2.27.4.2.3 1G25G-EPON/ and 5010G-EPON coexistence requirements

- 2 All—The multicast transport methods described in this subclause supports 4G25G-EPON/40G50G-EPON
- 3 coexistence, i.e., an ability to include combine 1-25 Gb/s ONUs and 10-50 Gb/s ONUs into a single
- 4 multicast group. Two methods are possible for supporting such multicast group.
- 5 One method is to use a single P2MP logical link, i.e., to provision the same mLLID value to be accepted by
- 6 <u>all ONUs belonging to the given multicast group. Under this method, a unicast ESP is provisioned at the</u>
- 7 OLT, which transmits a single copy of each multicast frame. However the data rate of the multicast stream
- 8 is limited to 25 Gb/s, even for the 50G-EPON ONUs that are able to receive at the rate of 50 Gb/s. This
- 9 method is illustrated in Figure 7-22.
- 10 The other method to combine 25 Gb/s ONUs and 50 Gb/s ONUs into a single multicast group is to allocate
- separate P2MP logical links for the 25 Gb/s ONUs and 50 Gb/s ONUs. In this method, a multicast ESP at
- 12 the OLT duplicates multicast frames into two separate logical links: one transmitting only to 25 Gb/s ONUs,
- and the other transmitting only to 50 Gb/s ONUs. This method uses different mLLID values for 25 Gb/s
- ONUs and 50 Gb/s ONUs. The mLLID that is provisioned for the 50 Gb/s ONUs is able to transmit data at
- 15 <u>a rate of 50 Gb/s. This method is illustrated in Figure 7-23.</u>
- The latter method may also be extended to support multicast groups that combine 1G-EPON and 10G-
- 17 EPON ONUs (per IEEE 1904.1) with 25G-EPON and 50G-EPON ONUs, though such cross-generation
- multicast support is outside the scope of this standard.
- 19 When a multicast group includes clients that are connected to both 1 Gb/s ONUs and 10 Gb/s ONUs, the
- 20 OLT employs a multicast ESP that duplicates frames to two output ports: one associated with the 1 Gb/s
- 21 downstream channel and the other associated with the 10 Gb/s downstream channel, as illustrated in Figure
- 22 7-23.
- 23 In the multicast transport methods described in 7.4.2, 7.4.3, and 7.4.4, multicast transmission utilizes
- 24 broadcast LLIDs. In these methods, if a multicast group includes 1 Gb/s and 10 Gb/s ONUs, the OLT shall
- 25 duplicate multicast frames to two output ports: one connected to 1G EPON broadcast LLID 0x7F FF and
- 26 the other one connected to 10G EPON broadcast LLID 0x7F FE (see IEEE Std 802.3, 76.2.6.1.3.2). To
- 27 duplicate a multicast frame to two output ports, the OLT instantiates a multicast ESP, as shown in
- 28 Figure 7-23.
- 29 In the multicast transport method described in 7.4.2, multicast transmission utilizes provisioned multicast
- 30 LLIDs. Using this method, if a multicast group includes 1 Gb/s and 10 Gb/s ONUs, the OLT shall duplicate
- 31 multicast frames to two output ports: one connected to 1G-EPON multicast LLID and the other one
- 32 connected to 10G EPON multicast LLID. Both LLIDs may be provisioned to have the same or different
- 33 values.
- 34 In any of the specified multicast transport methods, if all multicast clients with membership in a specific
- 35 multicast group are connected to the same ONU type (25G EPON or 50G EPON ONU), the OLT shall
- 36 forward multicast frames for the given multicast group using a unicast ESP (see Figure 7 22) associated
- with either the broadcast LLID (for methods described in 7.4.2, 7.4.3, and 7.4.4) or multicast LLID (for the
- 38 method described in 7.4.2).

39 7.4.2.37.4.2.4 ONU-sourced multicast transport

- 40 ONU-sourced multicast may be supported by configuring the ONU to transfer any multicast frames to the
- 41 OLT using an upstream unicast channel P2P logical link and configuring the OLT to recognize such frames
- 42 (based on VLAN value or multicast group address, or <u>a combination of both</u>) and to forward such frames
- 43 into a downstream multicast channel P2MP logical link. This configuration is illustrated in Figure 6-7.

7.4.3 Multicast group control

1

2 7.4.3.1 Client-controlled and server-controlled multicast group membership

- 3 A multicast group membership may be *client-controlled* or *server-controlled*. A client-controlled group
- 4 membership (sometimes referred to as a dynamic multicast session) is initiated by multicast clients that
- 5 independently issue requests to join or leave a multicast group. A server-controlled group membership
- 6 (sometimes referred to as static multicast session) is initiated and configured by a multicast server or NMS
- 7 without any explicit input from multicast clients. The OLT and ONUs shall support server-controlled
- 8 multicast and should support client-controlled multicast.

9 7.4.2.47.4.3.2 IGMP-based and MLD-based multicast group control

- When If the client-controlled multicast group membership method is utilized, it relies on either IGMP or
- 11 MLD protocols. The ONU does not proxy or snoop IGMP/MLD messages to track IP multicast group
- 12 membership and has no IP multicast control protocol awareness. In the upstream direction, the ONU
- forwards IGMP/MLD control messages received from the multicast clients to the OLT after adding
- appropriate encapsulation parameters as configured by the OLT. All processing of IGMP/MLD control
- 15 messages- and tracking of IP multicast group membership are centralized and performed by a multicast
- 16 control agent, that may reside in the OLT or elsewhere. the OLT.

17 **7.4.2.4.17.4.3.2.1** ONU requirements

- 18 In the upstream direction, the ONU shall forward all IGMP/MLD control messages received at the
- 19 <u>UNIservice</u> to the ONU_MDI using a provisioned unicast ESP. The Modifier block of the ESP may be
- 20 configured to add a VLAN Tag to the multicast control frame prior to forwarding the multicast control
- frame to the ONU MDI.
- 22 In the downstream direction, multicast-group-specific IGMP/MLD control frames are forwarded according
- 23 to the forwarding rules configured on the ONU.

24 **7.4.2.4.27.4.3.2.2** OLT requirements

- 25 The following requirements apply to the OLT if the optional client-controlled multicast membership
- 26 method is supported and the multicast control agent resides in the OLT.
- When the OLT receives a JOIN request for a specific IP multicast session from a multicast client connected
- 28 to a specific UNIservice port, it performs the following actions:
- a) If OLT does not know the instance of the <u>UNIservice</u> port to which the multicast client is connected, it shall query the ONU to determine an instance of a <u>UNIservice</u> port on which the given client's MAC address has been learned.
- b) If the ONU is not already configured to receive the mLLID carrying the requested IP multicast session, the OLT shall provision the mLLID (see 7.4.2.3.1).
- 34 c) If the ONU is not already configured to receive the requested IP multicast session, the OLT shall add a new classification and forwarding rule to forward the requested multicast session to the specific UNIservice port (see 7.4.2.3.2).
- d) If the ONU is already receiving the requested multicast session, but the given UNIservice port is not configured to receive the multicast session, the OLT shall modify the existing classification and forwarding rule to include the additional UNIservice port into the existing multicast group. The rule modification involves provisioning of a new rule and then deleting the old rule (see 7.4.2.3.2).

2 the OLT takes no action. 3 In some implementations, when the OLT receives the first JOIN request for a specific IP multicast session from a multicast client connected to a specific UNIservice port, the OLT verifies whether this UNIservice port is authorized to receive the requested IP multicast session. In such scenario, the OLT provisions the 5 mLLID and the necessary classification and forwarding rules in the ONU only if the UNIservice port is 6 7 authorized to receive the multicast session. The method used to authorize the **UNIservice** ports is outside of 8 scope of this standard. 9 If the IP multicast session requested by a client does not exist in the OLT (i.e., the requested multicast 10 stream is not being currently forwarded to any multicast clients on the given EPON), the OLT shall 11 provision a local multicast-bearing ESP that forwards multicast traffic identified by the requested IP 12 multicast address to the same mLLID that is provisioned on the ONUs to receive this multicast stream. When the OLT determines that there are no multicast clients for an IP multicast session connected to an 13 14 ONU UNIservice port, the OLT shall modify the associated classification and forwarding rules at the ONU 15 to stop forwarding the indicated multicast session to the **UNI**service port (see 7.4.2.3.3). 16 When the OLT determines that there are no multicast clients for an IP multicast session connected to any of 17 the UNIservice ports on an ONU, the OLT shall configure the ONU to delete the associated classification 18 and forwarding rule (see 7.4.2.3.3). 19 When the OLT determines that there are no multicast clients connected to any of the UNIservice ports on 20 an ONU for any of IP multicast sessions being delivered on a specific mLLID, in addition to deleting the 21 classification and forwarding rules associated with these IP multicast sessions, the OLT shall configure the 22 ONU to delete the mLLID used to deliver these IP multicast sessions (see 7.4.2.3.1). 23 7.4.37.4.4 Provisioning of multicast forwarding transport The OLT provisions multicast forwarding either in response to multicast clients' requests to join a specific 24 25 multicast group, in case of client-controlled multicast group membership, or in response to a NMS request, 26 in case of server-controlled multicast group membership. In either case, provisioning of LLID-based 27 multicast forwarding involves the following two steps: - Configuring inter-ONU multicast per 7.4.2.3.1 (see 7.4.4.1), and 28 29 Configuring intra-ONU multicast per or 30 The OLT controls the intra-ONU forwarding through provisioning of classification/forwarding rules that 31 forward the multicast frames to a set of destination service ports for the given multicast sesssion. In 32 scenarios where service ports belonging to a given multicast session are known to the OLT, the OLT 33 provisions the intra-ONU multicast using the method defined in 7.4.4.2. However, in some scenarios (e.g., 34 when using the client-controlled multicast), the OLT is only aware of the MAC addresses of the multicast clients. In this case, the OLT provisions the intra-ONU multicast as specified in 7.4.4.3. 35 36 37 7.4.3.17.4.4.1 Provisioning of inter-ONU multicast based on mLLIDmLLID 38 Editorial Note (to be removed prior to publication): reference to acConfigMulticastLlid removed per tf4 2106 kramer 4a.pdf

e) If the given **UNIservice** port is already configured to receive the requested IP multicast session,

- 1 The inter-ONU multicast is provisioned using the acConfigMulticastLild (0xDD/0x01-0720) action (see
- 2 TBD14.6.2.8). Using this action, the OLT may add a new mLLID to an ONU, delete a specific mLLID
- from the ONU, or delete all mLLIDs from the ONU.
- 4 Deleting one or all mLLIDs from the ONU shall not modify or delete any of the rules provisioned into
- 5 Classifier/Modifier using the *aRuleSetConfig* (0xDB/0x05-01) attribute.
- 6 Editorial Note (to be removed prior to publication): reference to aOnuMulticastLlid removed per
- 7 tf4_2106_kramer_4a.pdf
- 8 The OLT may retrieve a list of all registered mLLIDs in the ONU using the attribute
- 9 $a\frac{OnuMulticast}{DI} LlidType (0xDB/0x01-1020) (see \frac{TBD14.4.2.16}{DI}).$
- 10 7.4.3.27.4.4.2 Provisioning of intra-ONU multicast using port-based multicast group
 11 controlservice ports
- 12 A multicast group at an ONU denotes a set of <u>UNI-service</u> ports configured to forward frames belonging to
- 13 a given multicast session. A multicast group is created at an ONU when the first UNIservice port is
- 14 configured to forward frames belonging to a given multicast session. A multicast group is considered
- 15 deleted when the last port is configured to not forward frames belonging to a given multicast session.
- To add a port to a specific multicast group, the OLT uses the attribute aRuleSetConfig (0xDB/0x05-01) (see
- 17 14.4.6.1). To replicate a multicast frame to multiple **UNI**service ports, the *aRuleSetConfig* attribute
- includes multiple sResult sub-attributes with the sFrameAction set to QUEUE (see 14.4.6.1.2).
- To add the *first* UNIservice port to a multicast group, the OLT shall generate the *aRuleSetConfig* attribute that includes:
 - One or more sClause sub-attributes necessary to match frames belonging to specific multicast flow
 - A single *sResult* sub-attribute with the action set to *QUEUE*, directing traffic to a specific queue associated with a specific <u>UNIservice</u> port instance.
- 25 To add an additional **UNIservice** port to a multicast group already existing in the ONU, the OLT shall
- generate a new aRuleSetConfig attribute, that contains an additional sResult sub-attribute with the action set
- 27 to *QUEUE*, but is otherwise identical to the existing rule for the given multicast group.
- 28 The OLT shall not generate a rule with multiple sResult sub-attributes pointing to the same instance of a
- 29 <u>UNIservice</u> port. The ONU shall reject a rule with multiple *sResult* sub-attributes pointing to the same
- 30 instance of a **UNI**service port.

22

23

- 31 To delete a **UNIservice** port from an existing multicast group in the given ONU, the OLT shall generate a
- 32 new aRuleSetConfig attribute, that does not contain the sResult sub-attribute forwarding traffic to the port
- being deleted, but is otherwise identical to the existing rule for the given multicast group.
- 34 To ensure that the multicast sessions currently being forwarded to the existing multicast clients are not
- interrupted when the multicast group is modified (i.e., a new UNIservice port is added to the group or one
- of existing **UNI**service ports is deleted from the group), the OLT shall generate the new *aRuleSetConfig*
- 37 attribute before deleting the old *aRuleSetConfig* attribute. The OLT shall not configure the ONU to delete
- 38 the old *aRuleSetConfig* attribute before it receives a confirmation from the ONU that the new attribute was
- 39 configured successfully.
- 40 When a new rule is added at the ONU and the old rule is deleted after that, and if the new rule contains the
- 41 same sClause sub-attributes and some of the sResult clauses forwarding traffic to the same queues as the
- 42 old rule, the Classifier at the ONU shall not discard any frames destined to these queues, i.e., the multicast

- 1 flows to the existing and remaining multicast clients are not interrupted when other clients are added or
- deleted.
- 3 To delete all **UNIservice** ports from an existing multicast group in the given ONU, the OLT shall delete the
- 4 associated aRuleSetConfig attribute entirely. This effectively deletes the entire multicast group in the given
- 5 ONU.

10

11

12

13

7.4.3.37.4.4.3 Provisioning of intra-ONU multicast using MAC-based multicast group control addresses

- The MAC-based multicast group control is used in situations where only the MAC addresses of multicast clients are known to the OLT. The MAC-based multicast group control is a two-step process:
 - 1) The OLT queries the ONU to find out an instance of a UNIservice port on which the given MAC address has been learned.
 - 2) The OLT adds this instance of <u>UNIservice</u> port to the given multicast group using the method described in 7.4.2.3.2 7.4.4.2.
- To retrieve the instance of the **UNIservice** port on which the given MAC address has been learned, the OLT
- shall use the *acGetUniMacLearned* (0xDD/0x01-08) action (see 14.6.2.7). If the sub-attribute *sUniPort*
- 16 contains the value 0xFF, indicating that the given MAC address has not been learned on any of UNIservice
- ports, the OLT shall not perform step 2).
- To delete a multicast client from a given multicast group under the MAC-based multicast group control
- method, the OLT may query the ONU again to find out the instance of the UNIservice port of a given
- 20 multicast client. Alternatively, the OLT may retain the association of MAC clients and UNIservice ports
- 21 when each new multicast client is added, and the OLT may proceed to modify forwarding rules (i.e., add a
- 22 new rule and/or delete an old rule) without additional querying of the ONU.

23 **7.4.3.47.4.4.4** Provisioning examples of mMulticast forwarding based on mLLID mULID and IP group address

- This subclause defines illustrates OLT and ONU multicast forwarding process based on mLLID mULID
- and IP group address. Other configurations, while not explicitly described here, are also possible. For
- 27 example, multicast forwarding can be based on mLLID_mULID_only, on mLLID_mULID_and L2 DA
- and/or SA, etc.

29

7.4.3.4.17.4.4.4.1 OLT forwarding behavior

- 30 Multicast frames arriving to the NNI are classified using either IP destination address or a combination of
- 31 IP destination address and IP source address and are then associated with an mLLID_mULID_for
- 32 forwarding across the PON. This is achieved by provisioning an ESP Classifier rule that includes
- 33 minimally the destination IP multicast address, and may additionally include the source IP address, to
- determine the appropriate <u>mLLID mULID</u> on which to transport the frames.
- In the simplest case, there is a one-to-one association between an IP multicast group and an mLLID mULID.
- 36 A more complex case exists wherein an mLLID-mULID carries frames from more than one multicast group.
- 37 The set of multicast groups that may be aggregated to use the same mLLID mULID for transport across the
- 38 PON is determined by operator provisioning.
- 39 In the multicast mode based on combined **LLID-ULID** and IP group address, in the downstream direction,
- 40 the OLT shall-applyies rules and actions as illustrated in Table 7-32. Each rule (row) in the given table
- 41 represents a separate multicast group.

Table 7-32—Classifier rules and Modifier actions for downstream ESP in the OLT multicast filtering mode based on multib and IP group address^{a-f}

Classifier rules	Modifier actions	Description	
<pre>IF (EXISTS(IPv4_HEADER) AND IPv4_DA == IP4GA₁) THEN <m<sub>0,, x₁></m<sub></pre>		These rules are provisioned when multicast filtering is performed based on IPv4 multicast destination address.	
	[m ₀]: none	If a frame's $IPv4_DA$ field matches the provisioned $IPv4$ group address $IP4GA_n$, the frame is forwarded to the CrossConnect entry (x_n) that forwards the frame further to an output port associated with the proper $m\underline{LLID}\underline{ULID}$.	
<pre>IF (EXISTS(IPv4_HEADER) AND IPv4_DA == IP4GA_n) THEN <m<sub>0,, x_n></m<sub></pre>			
<pre>IF (EXISTS(IPv4_HEADER) AND IPv4_DA == IP4GA₁ AND IPv4_SA == IP4SA₁) THEN <m<sub>0,, x₁></m<sub></pre>	[m ₀]: none	These rules are provisioned when multicast filtering is performed based on IPv4 destination and source addresses.	
		If a frame's IPv4_DA field matches the provisioned IPv4 group address IP4GA _n and IPv4_SA field matches the provisioned IPv4 source address IP4SA _n , the frame is forwarded to the CrossConnect entry (x_n) that forwards the frame further to an output port associated with the proper mLLIDULID.	
IF (EXISTS(IPv4_HEADER) AND IPv4_DA == IP4GAn AND IPv4_SA == IP4SAn) THEN <mo,, xn=""></mo,,>			
<pre>IF (EXISTS(IPv6_HEADER) AND IPv6_DA == IP6GA₁) THEN <m<sub>0,, x₁></m<sub></pre>		These rules are provisioned when multicast filtering is performed based on IPv6 multicast destination address. If a frame's IPv6_DA field matches	
	[m ₀]: none	the provisioned IPv6 group address IP6GA _n , the frame is forwarded to the CrossConnect entry (x_n) that forwards the frame further to an output port associated with the proper mLLIDULID.	
<pre>IF (EXISTS(IPv6_HEADER) AND IPv6_DA == IP6GAn) THEN <mo,,xn></mo,,xn></pre>			
<pre>IF (EXISTS(IPv6_HEADER) AND IPv6_DA == IP6GA₁ AND IPv6_SA == IP6SA₁) THEN <m<sub>0,,x₁></m<sub></pre>	[m ₀]: none	These rules are provisioned when multicast filtering is performed based on IPv6 destination and source addresses.	
		If a frame's IPv6_DA field matches	

Classifier rules	Modifier actions	Description
<pre>IF (EXISTS(IPv6_HEADER) AND IPv6_DA == IP6GA_n AND IPv6_SA == IP6SA_n) THEN <m<sub>0,,x_n></m<sub></pre>		the provisioned IPv6 group address IP6GA _n and IPv6_SA field matches the provisioned IPv6 source address IP6SA _n , the frame is forwarded to the CrossConnect entry (x_n) that forwards the frame further to an output port associated with the proper mLLID_ULID.

- 1 a IP4GA₁-IP4GA_n represent provisioned IPv4 destination group addresses.
- ^b IP4SA₁-IP4SA_n represent provisioned IPv4 source addresses.
- 3 ° IP6GA₁-IP6GA_n represent provisioned IPv6 destination group addresses.
- 4 d IP6SA₁-IP6SA_n represent provisioned IPv6 source addresses.
- 6 When both source and destination addresses are used for matching multicast frames, the same values of destination group addresses may be combined with different values of the source addresses, and the same
- 7 value of the source address may be combined with different values of the destination addresses. A unique
- 8 combination of source and destination addresses identifies a unique multicast group.
- 9 $f x_1-x_n$ represent the CrossConnect entry that forwards the frame to an output port associated with the
- proper m<u>LLID</u><u>ULID</u>. When the OLT supports $1\underline{0}$ Gb/s and $\underline{+0}\underline{-25/50}$ Gb/s downstream channels, the x_i
- entry is provisioned to duplicate frames to two output portsdownstream queues: one associated with
- 12 10 Gb/s mLLID_LLID and the other associated with 10-25 Gb/s mLLID_ULID. Both mLLID_ulticast LLIDs
- may have the same or different numerical values.

14 **7.4.3.4.27.4.4.4.2** ONU forwarding behavior

- 15 At the ONU, multicast sessions may be identified by any of the following combinations of fields:
- 16 IP DA
- 17 IP DA and IP SA
- 18 mLLIDULID value and IP DA
- 19 mLLIDULID value, IP DA, and IP SA
- 20 In the multicast mode based on combined **LLIDULID** and IP group address, in the downstream direction,
- 21 the ONU shall apply rules and actions as illustrated in Table 7-33. Each rule (row) in the given table
- 22 represents a separate multicast session.
- Table 7-33—Classifier rules and Modifier actions for downstream ESP in the ONU multicast filtering mode based on mLLIDULID and IP group address^{a-g}

Classifier rules	Modifier actions	Description	
<pre>IF (EXISTS(IPv4_HEADER) AND IPv4_DA == IP4GA₁) THEN <m<sub>0,,x₁></m<sub></pre>	[m ₀]: none	These rules are provisioned when multicast filtering is performed based on IPv4 multicast destination address. If a frame's IPv4_DA field matches the provisioned IPv4 group address IP4GAn, the frame is forwarded to the CrossConnect entry (xn) that forwards	
<pre>IF (EXISTS(IPv4_HEADER) AND IPv4_DA == IP4GAn) THEN <mo,,xn></mo,,xn></pre>		the frame further to a set of output ports associated with the given IP multicast session.	
IF (EXISTS(IPv4_HEADER) AND IPv4_DA == IP4GA ₁ AND IPv4_SA == IP4SA ₁) THEN <m<sub>0,,x₁></m<sub>	[m ₀]: none	These rules are provisioned when multicast filtering is performed based on IPv4 destination and source addresses.	
		If a frame's IPv4_DA field matches the provisioned IPv4 group address IP4GAn and IPv4_SA field matches the provisioned IPv4_source address.	
<pre>IF (EXISTS(IPv4_HEADER) AND IPv4_DA == IP4GA_n AND IPv4_SA == IP4SA_n) THEN <m<sub>0,,x_n></m<sub></pre>		the provisioned IPv4 source address IP4SA _n , the frame is forwarded to the CrossConnect entry (x_n) that forwards the frame further to a set of output ports associated with the given IP multicast session.	
<pre>IF (EXISTS(IPv6_HEADER) AND IPv6_DA == IP6GA₁) THEN <m<sub>0,,x₁></m<sub></pre>		These rules are provisioned when multicast filtering is performed based on IPv6 multicast destination address. If a frame's IPv6 DA field matches	
	[m ₀]: none	the provisioned IPv6 group address IP6GA _n , the frame is forwarded to the	
IF (EXISTS(IPv6_HEADER) AND IPv6_DA == IP6GA _n) THEN <m<sub>0,,x_n></m<sub>		CrossConnect entry (x_n) that forwards the frame further to a set of output ports associated with the given IP multicast session.	
<pre>IF (EXISTS(IPv6_HEADER) AND IPv6_DA == IP6GA₁ AND IPv6_SA == IP6SA₁) THEN <m<sub>0,,x₁></m<sub></pre>		These rules are provisioned when multicast filtering is performed based on IPv6 destination and source addresses.	
	[m ₀]: none	If a frame's IPv6_DA field matches the provisioned IPv6 group address IP6GA _n and IPv6_SA field matches	
<pre>IF (EXISTS(IPv6_HEADER) AND IPv6_DA == IP6GA_n AND IPv6_SA == IP6SA_n) THEN <m<sub>0,,x_n></m<sub></pre>		the provisioned IPv6_SA field flatche the provisioned IPv6 source address IP6SA _n , the frame is forwarded to the CrossConnect entry (x _n) that forward the frame further to a set of output ports associated with the given IP multicast session.	

Classifier rules	Modifier actions	Description
<pre>IF (LLIDULID_VALUE == MLLIDULID_AND EXISTS(IPv4_HEADER) AND IPv4_DA == IP4GA1) THEN <m0,,x1> IF (LLIDULID_VALUE == MLLIDULID_AND EXISTS(IPv4_HEADER) AND IPv4_DA == IP4GAn) THEN <m0,,xn></m0,,xn></m0,,x1></pre>	[m ₀]: none	These rules are provisioned when multicast filtering is performed based on mLLIDULID value and IPv4 multicast destination address. If a frame's LLIDULID VALUE field matches the provisioned MLLIDULID value and IPv4_DA field matches the provisioned IPv4 group address IP4GAn, the frame is forwarded to the CrossConnect entry (xn) that forwards the frame further to a set of output ports associated with the given IP multicast session.
IF (LLIDULID_VALUE == MLIDULID_AND EXISTS (IPV4_HEADER) AND IPV4_DA == IP4GA1 AND IPV4_SA == IP4SA1) THEN <m0,,x1> IF (LLIDULID_VALUE == MLLIDULID_AND EXISTS (IPV4_HEADER) AND IPV4_DA == IP4GAn AND IPV4_DA == IP4SAn) THEN <m0,,xn></m0,,xn></m0,,x1>	$[m_0]$: none	These rules are provisioned when multicast filtering is performed based on mLLIDULID value and IPv4 destination and source addresses. If a frame's LLIDULID VALUE field matches the provisioned MLLIDULID value and IPv4 DA field matches the provisioned IPv4 group address IP4GAn and IPv4_SA field matches the provisioned IPv4 source address IP4SAn, the frame is forwarded to the CrossConnect entry (xn) that forwards the frame further to a set of output ports associated with the given IP multicast session.
<pre>IF (LLIDULID_VALUE == MLLIDULID_AND EXISTS(IPv6_HEADER) AND IPv6_DA == IP6GA1) THEN <m0,,x1> IF (LLIDULID_VALUE == MLLIDULID_AND EXISTS(IPv6_HEADER) AND IPv6_DA == IP6GAn) THEN <m0,,xn></m0,,xn></m0,,x1></pre>	[m ₀]: none	These rules are provisioned when multicast filtering is performed based on mLLIDULID value and IPv6 multicast destination address. If a frame's LLIDULID VALUE field matches the provisioned MLLIDULID value and IPv6_DA field matches the provisioned IPv6 group address IP6GAn, the frame is forwarded to the CrossConnect entry (xn) that forwards the frame further to a set of output ports associated with the given IP multicast session.

Classifier rules	Modifier actions	Description
IF (<u>LLIDULID</u> VALUE == M <u>LLIDULID</u> AND EXISTS(IPv6_HEADER) AND IPv6_DA == IP6GA ₁ AND	$[m_0]$: none	These rules are provisioned when multicast filtering is performed based on mLLIDULID value and IPv6 destination and source addresses.
IPv6_SA == IP6SA ₁) THEN <m<sub>0,,x₁></m<sub>		If a frame's <u>HLIDULID</u> VALUE field matches the provisioned M <u>LLID</u> ULID
		value and IPv6_DA field matches the provisioned IPv6 group address
IF (LLIDULID_VALUE == MLIDULID_AND EXISTS (IPv6_HEADER) AND IPv6_DA == IP6GA _n AND IPv6_SA == IP6SA _n) THEN <m<sub>0,,x_n></m<sub>		IP6GA _n and IPv6_SA field matches the provisioned IPv6 source address IP6SA _n , the frame is forwarded to the CrossConnect entry (x_n) that forwards the frame further to a set of output ports associated with the given IP multicast session.

- 1 a IP4GA₁-IP4GA_n represent provisioned IPv4 destination group addresses.
- ^b IP4SA₁-IP4SA_n represent provisioned IPv4 source addresses.
- 3 ° IP6GA₁-IP6GA_n represent provisioned IPv6 destination group addresses.
- 4 d IP6SA₁-IP6SA_n represent provisioned IPv6 source addresses.
- 5 MLLIDULID represents provisioned mLLIDULID value.

8

- f When both source and destination addresses are used for matching multicast frames, the same values of destination group addresses may be combined with different values of the source addresses, and the same value of the source address may be combined with different values of the destination addresses. A unique combination of source and destination addresses identifies a unique multicast group.
- 10 $g \times_1 x_n$ represent the CrossConnect entry that forwards the frame to a set of <u>downstream output portqueues</u> 11 associated with the given IP multicast session.