

Encryption for 50G-EPON

Glen Kramer, Broadcom

Scope of the proposal

anus

□ Encryption is the last remaining big ticket item in IEEE 1904.4:

Ī	11	Data encryption	New 802.3ca	1) Zero-overhead encryption as in SIEPON, pkg.A, but envelope-
L			behavior	based instead of frame-based.
L				2) Add support for 256-bit keys.
				Specify encryption using one key per ONU, not per LLID

In 1904.1 SIEPON, the Pkg. A does not define encryption. It just references DPoE:

11.2.2 Data encryption in DPoE

Devices conforming to this profile shall implement data encryption and integrity protection mechanisms, as defined in DPoE-SP-SEC and DPoE-SP-OSSI.

□ We have nothing we can reference for 25G and 50G-EPON. The complete encryption spec should be added to 1904.4 draft

Clause 11

Clause 11 points to DPoE for encryption and authentication

Authentication

 Based on EAP authentication framework defined in [RFC 3748].

 Uses EAP Over LAN (EAPOL) frame format as defined in IEEE 802.1X.

Encryption

 Zero-overhead based on AES128 CTR

Key Exchange

 Uses the MACSec Key Agreement (MKA) protocol defined in IEEE 802.1X.

11 Security-oriented mechanisms

2 11.1 Introduction

1

3

4

5

8

9

10

13

Clause 11 introduces the security-related mechanisms for profiles defined by this standard, focusing in particular on various aspects of data encryption (see 11.2) and ONU authentication (see 11.3), achieved in an interoperable manner.

6 11.2 Data encryption and integrity protection

7 11.2.1 Introduction

This subclause focuses exclusively on various mechanisms for data encryption, guaranteeing security and privacy of subscriber data.

11.2.2 Data encryption in DPoE

11 Devices conforming to this profile shall implement data encryption and integrity protection mechanisms, as

12 defined in DPoE-SP-SEC and DPoE-SP-OSSI.

11.3 ONU authentication and secure provisioning

- 14 **11.3.1 Introduction**
- 15 This subclause describes protocol mechanisms that are enforced by the OLT to facilitate secure
- 16 identification of the ONU device and to prevent unauthorized devices from accessing EPON services.

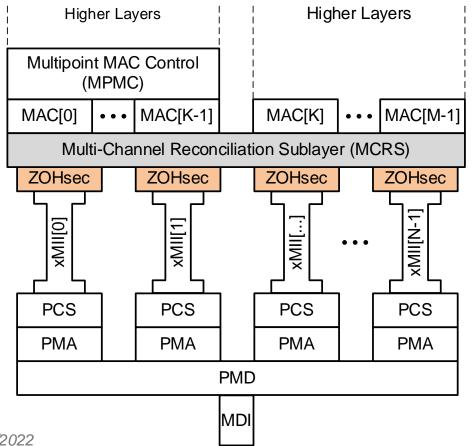
17 11.3.2 ONU authentication in DPoE

- 18 Devices conforming to this profile shall implement ONU authentication mechanisms, as defined in DPoE-
- 19 SP-SEC, DPoE-SP-MULPI, and DPoE-SP-OSSI.

Zero-Overhead encryption or MACSec?

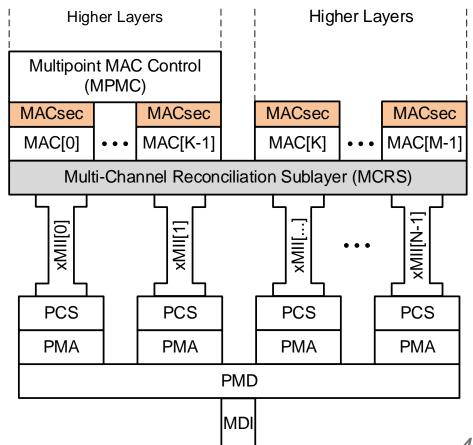
Zero-overhead encryption

- Same method as in DPoE, but extended to envelopes
- Zero overhead



IEEE 802.1X MACSec

- □ 24-32 bytes of overhead per frame
- No work for us



Envelope-based instead of frame-based

- Zero-overhead encryption method relied on 3 fields in frame preamble
 - 6b MPCP low-end bits
 - Encryption enable/disable
 - Encryption key index (0/1)
- The same fields have been added to the envelope headers by 802.3ca
- For the encryption function, there is no difference whether it encrypts an entire packet or a fragment

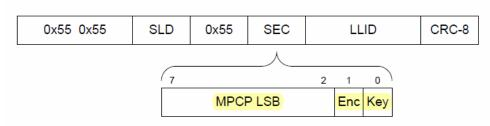


Figure 6 - Security Octet (10G Zero Overhead)

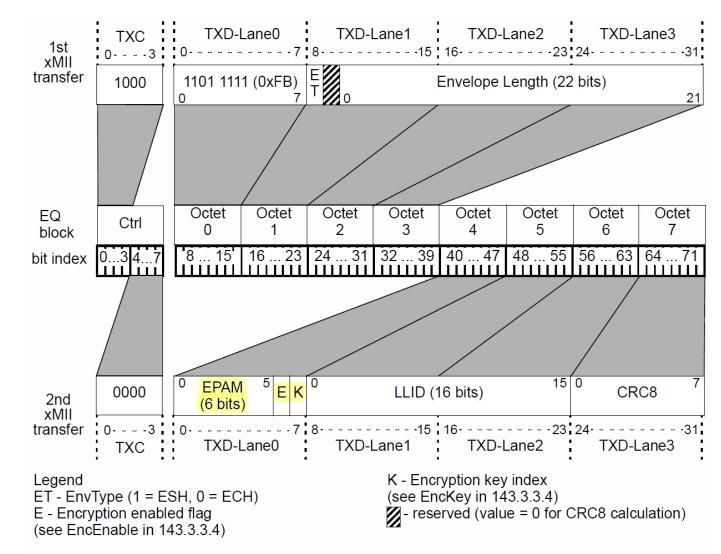


Figure 143–10—Mapping of envelope header fields into two xMII transfers

Support for 256-bit keys

□ The communications industry is transitioning to 256-bit AES

- ITU-T G.9804.2 (CommTC) supports AES-128 (mandatory), AES-256 (mandatory), Camellia-128, Camellia-256, and SM4(-128).
- DOCSIS includes CBC-mode 256-bit AES

□ The 1904.4 should support both AES-128 and AES-256

One key per ONU, not per LLID

- One of key goals of 802.3ca was to make LLIDs more "lightweight", so that LLIDs can be easily added/removed dynamically based on services needed at the moment.
 - LLIDs in 802.3ca are more similar to Service Flows in DOCSIS
 - ONUs generally are expected to support more LLIDs than in previous generations.
- □ Using an independent key for each LLID in the same ONU is undesirable
 - Waste of resources and key memory (2x256b/LLID x Number_of_LLIDs). This is an even bigger issue for the OLT.
 - Makes it hard for LLIDs to be allocated dynamically.
 - When a user starts a phone call, the NMS sends ConfigLLID action to the ONU and gets a new LLID up and running (using the existing key that ONU and OLT already know). But with a separate key per LLID, the ONU has to generate a new key, send it to the OLT, get a response from the OLT that a key is accepted, and only then start sending encrypted data.
 - The eavesdropping threat is between different ONUs (a malicious device can be connected to PON), not between different LLIDs on the same ONU. Traffic on different LLIDs may still be encrypted end-to-end by user applications. But the PON domain-specific threat is sufficiently resolved with the per-ONU encryption.
- Multicast LLIDs are different the same key value must be used by multiple ONUs.

Proposed encryption architecture (1/4)

Encryption of unicast (bidirectional) LLIDs

- All unicast LLIDs in one ONU use the same encryption key.
- Upon OLT's request, the ONU generates the key and sends it to the OLT (upstream is more secure).
- The same key is used in both directions.
- The entire upstream burst is encrypted with the same key, regardless of how many small fragments are in this burst.
 - A key fetch for every envelope (frame fragment) in not needed.

Encryption of multicast (downstream-only) LLIDs

- Each multicast LLID is encrypted using a separate key.
- The OLT generates the initial key and shares it with each member ONU via the encrypted unicast MLID channel.
- For large or long-lived multicast groups, the NMS may establish a mirror MLID multicast group and distribute subsequent key updates using encrypted multicast (single-copy) OAMPDUs.
- ONUs that are not members of the given multicast group do not see the key and cannot decrypt the multicast traffic.

Number of keys to maintain

- **N** = number of ONUs
- **M** = number of multicast groups at the OLT
- **m**_i = number of multicast groups at the ONU_i

Number of keys in OLT Encryption: **2**×(**N** + **M**) Decryption: **2**×**N**

Number of keys in ONU_i Encryption: **2** Decryption: **2** + **2**×**m**_i

Two keys (current and next) are stored per each encrypted channel to guarantee seamless key switch

Proposed encryption architecture (2/4)

Cryptographic Method

- Use AES Counter Mode (same as the DPoE method for 10G-EPON)
- Key size is 128 or 256 bits (selectable, global per OLT PON port)
- In 50G-PON, the keys on both channels are the same, but the IV values are different

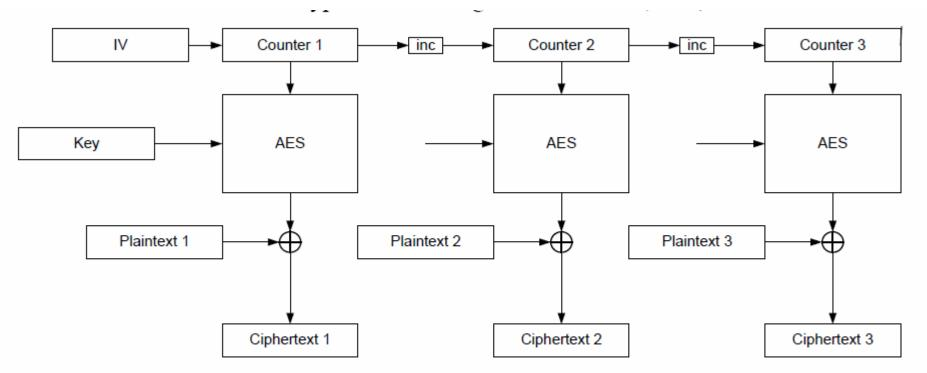
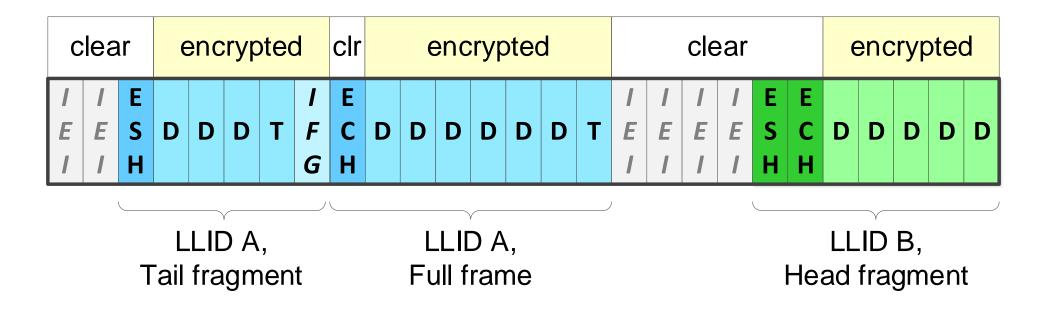


Figure 25 - Encrypting Data with CTR Mode

Proposed encryption architecture (3/4)

- Envelope headers are transmitted in clear text
- □ Inter-envelope-idles (IEIs) are transmitted in clear text
- □ Envelope payloads, including the IFG, are encrypted



Proposed encryption architecture (4/4)

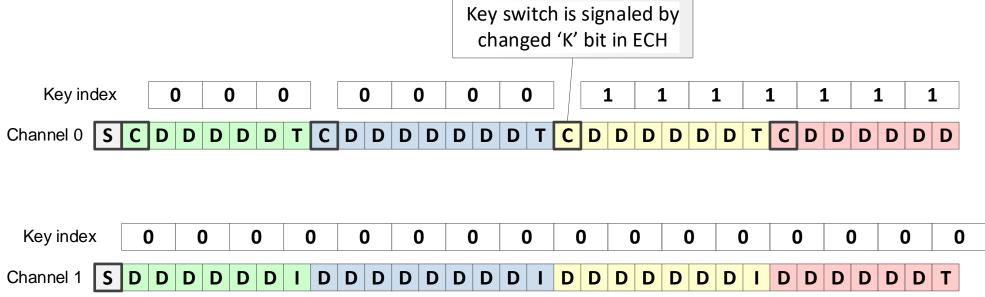
Upstream key switchover options

12/13/2022

- Option 1: keys may switch only between bursts.
 - The entire burst is always encrypted with the same key.
 - 50G burst uses the same key on both lanes

Option 2: keys may switch during any envelope header transmission/reception

- In 50G burst, the keys on two channels may be switched at different times, depending on envelope header locations on each lane
- Very rarely, packets sizes in a burst may align in such a way that all envelope headers are located on one lane. If the key switch happened in the middle of such burst, the two lanes may be using different keys for the remainder of the burst.



Main focus areas for the new specification

Location of the encryption function within the 802.3 layering architecture

Construction of Initialization Vector

- Both OLT and ONU shall be able to construct the same IV.
- IV shall be time-dependent to prevent using the same value twice during lifetime of a key
- IV shall be channel-dependent to prevent the use of the same value on both channels in 50G-EPON.

IV construction in DPoE




Figure 26 - Octet Order within the Initial Vector (10G)

- Transmitter SA
 - Downstream: MAC address associated with the OLT PON port
 - Upstream: MAC address associated with the ONU PON port

LLID

- Tx: LLID value associated with the MAC instance that sourced the packet to be encrypted
- Rx: LLID value taken from the preamble of the encrypted packet

MPCP

- TX: 32 bit LocalTime counter at the time the packet was encrypted.
- Rx: Receiver derives this exact time with the help of 6 low-order bits of the MPCP clock transmitted in the frame preamble.
- MPCP rollover limits the lifetime of a key to about 68 seconds (2³²×TQ)

Yincr

 Counter that begins at a value of 1 at the DA of each frame, and is incremented with each successive 128-bit block of data in the frame.

Proposed IV construction

A new IV value is generated every time the encryptor transmits an envelope header or the decryptor receives an envelope header. Envelope headers are sent in the clear.

12	27 120	0 119	72 7	1 56 55	24 23	0
	Ch.	48b MAC SA		48b Extended MPCP Clo	ock 2	24b Block Counter

Ch (Channel ID)

- Encodes the channel on which this IV is used. 8 bits allow extensibility in case more channels are allowed in the future.
- This field guarantees counter uniqueness when envelopes with the same LLID (i.e., same key) are transmitted on both channels (50G transmission) at the same time (i.e., at the same MPCP clock)

MAC SA

- MAC address associated with the PON port that transmitted the envelope. (Downstream: MAC address of the OLT PON port; Upstream: MAC address of the ONU PON port)
- Both the OLT and ONU discover the peer MAC addresses at the time of registration.

Extended MPCP clock

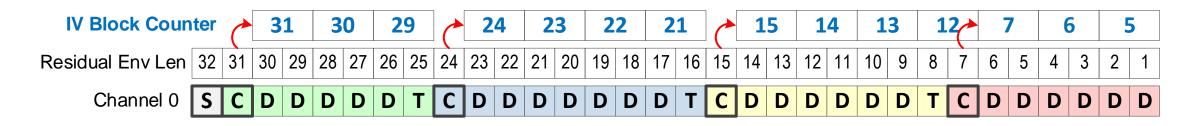
- In 25G-EPON, the 32-bit MPCP counter rolls over every 11 seconds. This makes the key lifetime too short and will require frequent key updates. Extending the MPCP clock to 48 bits increases the maximum key lifetime to 200 hours.
- The 48b MPCP clock is dejittered using the EPAM field in the envelope header in order to ensure that identical IV values are used by the ecryptor and decryptor

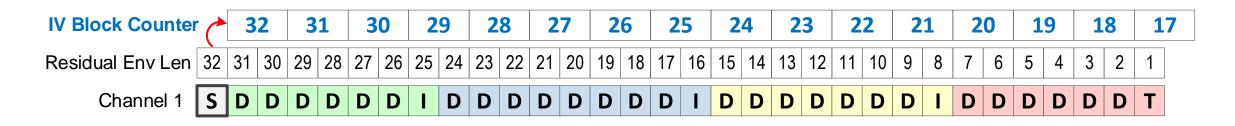
Block Counter

- The value is set to the *EnvLength* field received in the ESH or ECH.

12/13/2022 The counter is decremented by one for every 128-bit block following the envelope header (see next slide)

Example of Block Counter Operation





- When an envelope header is sent or received, the Block Counter is set to the value of *EnvLength*.
- Block counter is decremented for each 128-bit block of envelope payload (i.e., for every 2 EQs)

Uniqueness of counter values

Scenario	Channel ID	MAC SA	Ext. MPCP Clock	Block Counter
OLT or ONU transmitted two envelopes <u>on the</u> <u>same channel (</u> i.e., at different times)	Same	Same	Different	May be same
OLT or ONU transmitted two envelopes <u>at the</u> <u>same time</u> on two channels	Different	Same	Same	May be same
Blocks transmitted within the same envelope	Same	Same	Same	Different
OLT received envelopes from different ONUs on two channels at the same time	Different	Different	Same	May be same

Notes from the meeting

Questions to clarify

- Can we use MKA key exchange protocol for multicast LLIDs?
- Quotes from DPoE2.0:
 - "The 10Down key exchange protocol is identical to the 1Down key exchange protocol. Keys are generated on the D-ONU and transmitted to the DPoE System in DPoE OAM Key Exchange PDUs."
 - "10Bi uses the MACSec Key Agreement (MKA) protocol defined in [802.1X]."
 - "The multicast LLID (mLLID) key exchange protocol is similar to the 1Down protocol. However, since more than one ONU may listen to the same mLLID, and all ONUs with the mLLID must have the same key, the key is generated by the OLT and transferred to the ONU. In order to preserve security of the key, the DPoE System MUST send the key downstream on a previously registered and encrypted unicast LLID to each ONU."

Action items

 Schedule a consensus call with someone from CableLabs Security team (1/4/2023)